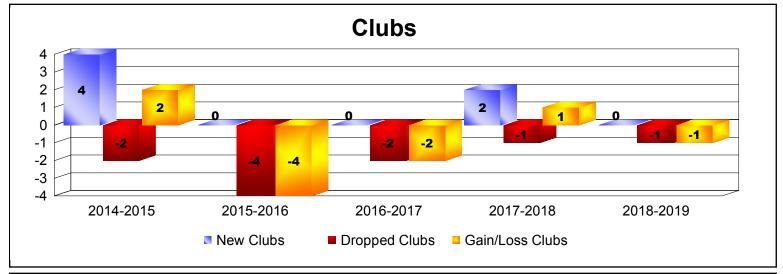
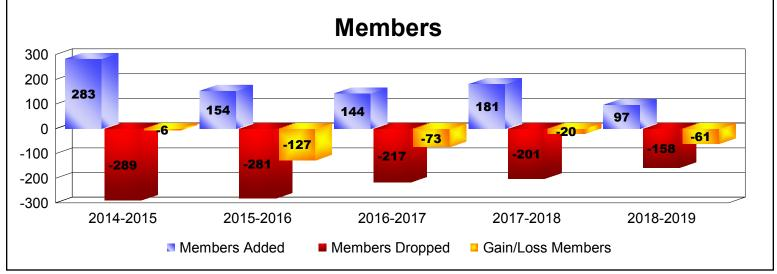
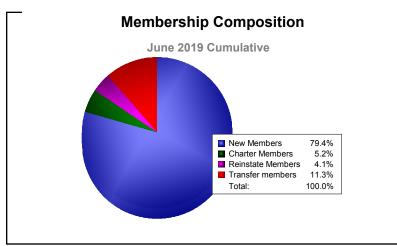
District 18 I

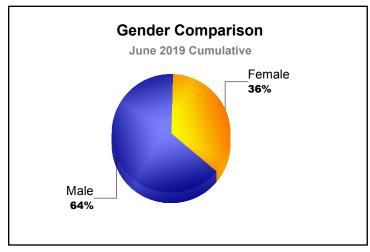
As of June 2019 Cumulative

Year	New Clubs	Dropped Clubs	Gain/ Loss Clubs	New Members	Charter Members	Reinstate Members	Transfer Members	Total Member Added	Total Members Dropped	Gain/ Loss Members
2014-2015	4	-2	2	151	113	6	13	283	-289	-6
2015-2016	0	-4	-4	131	1	14	8	154	-281	-127
2016-2017	0	-2	-2	122	3	8	11	144	-217	-73
2017-2018	2	-1	1	119	49	6	7	181	-201	-20
2018-2019	0	-1	-1	77	5	4	11	97	-158	-61
Average	1	-2	-1	120	34	8	10	172	-229	-57









MBR0065 Page 1 of 1 10/3/2019 3:10:03PM